



# GREENFIRE™ INFUSION GFi750

Experience the Peak of Realism, Innovation, and Quality with Regency's New Gas Insert



regency-fire.com.au



## **INFUSION** BURNER

### Featuring Our Latest Technology

Inspired by nature and fueled by innovation, Regency's new patent-pending infusion burner technology delivers an unparalleled realistic flame and log set. Homeowners can now truly enjoy the look and feel of a traditional wood fire at the touch of a button.

By reimagining what's possible, Regency designers have replicated the beauty of a real wood fire by infusing the burners into the log set, creating a natural burning log effect for the **most natural looking gas insert** available. Watch in awe as the flames dance effortlessly in the firebox creating a one-of-a-kind experience. Unmatched by any traditional burner, the Infusion Burner will elevate the standard for Gas Inserts.

# GFi750 GAS INSERT

### REGENCY LIFETIME LIMITED

### Regency's Most Advanced Gas Insert


Experience the most realistic gas fireplace insert available. The all-new GFi750 is designed to fit into more homes and provide a class-leading viewing area, so you **see more of what matters - the fire**. Our all-new patent-pending infusion burner technology creates a burning log look so realistic your guests will have a hard time telling whether it's wood or gas!

#### FEATURES

- NEW: innovative, patent-pending infusion burner with Australian hardwood logs
- 6 speed fan and remote control included
- Dual glass safety barrier for a clear view of the fire
- Ember bed lighting for a realistic glow
- Optional 3 piece glass inserts for enhanced style and realism
- No Power? No Problem. Integrated battery back up allows this unit to run during power outages\*
  \*fan & lights are not supported while running on battery back up

## GFi750 DETAILS

### **INSERT OPTIONS**



Painted Black (included)



Reflective Black Glass (optional extra)

#### **BACKING PLATE**



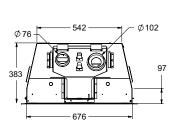
3-sided Backing Plate

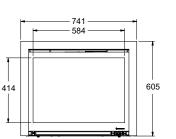
#### UNIT SPECIFICATIONS

NOMINAL MAXIMUM GAS CONSUMPTION			ουτρυτ		
NG	PROPANE	ULPG	NG	PROPANE	UPLG
26 MJ/hr	26 MJ/hr	21.5 MJ/hr	5.1 kW	5.1 kW	4.5 kW



### UNIT DIMENSIONS - FLUSH INSTALL (MM)





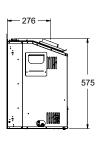
**Distributor NZ Aber Holdings Ltd** 

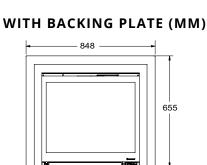
PO Box 10095, Te Rapa, Hamilton 3241

17 Mainstreet Place,

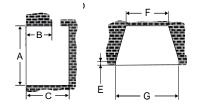
Phone: 64 7849 7585

New Zealand





### MINIMUM FIREPLACE DIMENSIONS (MM)



A - HEIGHT	B - MAX. LINTEL BAR DEPTH	C - DEPTH	E - FRONT DEPTH TO TAPER	F - WIDTH (REAR)	G - WIDTH (FRONT)
590	200	400	100	565	685

NOTE: All product specifications are subject to change without notice. Before installing refer to the relevant product manual for full and up to date information. Heating capabilities of units are affected by: drafts under doorways or through flooring, large glass areas not covered by heavy drapes, ceiling heights greater than 2.4m or cathedral type ceilings, poor or no insulation and geographical locations.

Fireplace Products Australia Pty Ltd. 99 Colemans Road, Dandenong South, Vic, 3175 Phone: 1 800 081 978 Email: sales@regency-fire.com.au

Distributor WA Air Group Australia 28 Division St, Welshpool WA 6106 Australia Phone: 08 9350 2200

DISCLAIMER: Appearance of flames varies with installation and fuel type. Star ratings vary based on flue type and configuration.

©2022 FPI Fireplace Products International Ltd. Regency® is the registered trademark of FPI Fireplace Products International Ltd. All rights reserved. (11/22)

for your nearest dealer visit: **regency-fire.com.au** or call 1800 081 978

Vour Dogonou Doglar	
Your Regency Dealer	